Qualification Accredited



A LEVEL

Examiners' report

MATHEMATICS B (MEI)

H640

For first teaching in 2017

H640/03 Summer 2019 series

Version 1

Contents

Introduction	3
Paper 3 series overview	4
Section A overview	5
Question 1 (a)	5
Question 1 (b)	5
Question 1 (c)	6
Question 2 (a)	6
Question 2 (b)	6
Question 3 (a)	7
Question 3 (b)	7
Question 4	8
Question 5	9
Question 6 (a)	10
Question 6 (b)	10
Question 6 (c)	10
Question 7 (a)	11
Question 7 (b)	11
Question 8 (a)	12
Question 8 (b)	13
Question 9	14
Question 10	15
Question 11	16
Section B overview	17
Question 12	17
Question 13 (a) (i)	
Question 13 (a) (ii)	
Question 13 (b) (i)	
Question 13 (b) (ii)	17
Question 14 (a)	
Question 14 (b)	
Question 15	20

Introduction

Our examiners' reports are produced to offer constructive feedback on candidates' performance in the examinations. They provide useful guidance for future candidates. The reports will include a general commentary on candidates' performance, identify technical aspects examined in the questions and highlight good performance and where performance could be improved. The reports will also explain aspects which caused difficulty and why the difficulties arose, whether through a lack of knowledge, poor examination technique, or any other identifiable and explainable reason.

Where overall performance on a question/question part was considered good, with no particular areas to highlight, these questions have not been included in the report. A full copy of the question paper can be downloaded from OCR.



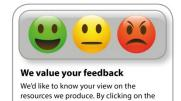
Would you prefer a Word version?

Did you know that you can save this pdf as a Word file using Acrobat Professional?

Simply click on File > Save As Other . . . and select Microsoft Word

(If you have opened this PDF in your browser you will need to save it first. Simply right click anywhere on the page and select *Save as...* to save the PDF. Then open the PDF in Acrobat Professional.)

If you do not have access to Acrobat Professional there are a number of **free** applications available that will also convert PDF to Word (search for *pdf* to word converter).



icon above you will help us to ensure that

our resources work for you.

© OCR 2

Paper 3 series overview

This is the second series of the reformed linear A Level Maths specification, and the first to be sat by candidates following the standard two year programme. This paper assesses Pure Mathematics and includes a comprehension section. It contributes 27.3% of the total A level.

Many of the candidates appeared well prepared for the new style questions although some struggled with longer, less structured questions.

Some questions contain specific defined 'command words', in particular the instruction 'In this question you must show detailed working'. In these questions, candidates are required to demonstrate their understanding of the relevant concepts by showing their working, rather than by presenting an answer gained simply by pressing a few buttons. Consequently, candidates should be wary about using their graphical calculators for these questions as the reasoning required to get the solution may not be obvious. Remember that this does not preclude candidates from checking their working using the calculator.

The command words 'Show that' and 'Determine' also indicate that clear working must been seen.

Conversely, some questions have slightly lower mark tariffs than seen in the legacy assessment, where candidates are expected to make efficient use of the full range of functions on their calculator. These are also signposted by the 'command words' used in the question: 'Find', 'Calculate', 'Write down'.



OCR support

A poster detailing the different command words and what they mean is available here: https://teach.ocr.org.uk/italladdsup

The paper is divided into sections A and B, with the questions placed approximately in order of increasing difficulty in each section. Consequently, some candidates would be well advised to attempt the first few (easier) Pure Maths questions from section A and then attempting the section B comprehension, before attempting the more difficult questions in section A. Another feature of the reformed qualification is the increased emphasis on mathematical modelling: candidates should be encouraged to read the full question since there may be final parts that ask for comments about general limitations or improvements to a given model that may not be totally reliant on the calculations attempted in the preceding parts.

Section A overview

There were many examples of candidates being well prepared for the skills tested in this section.

Question 1 (a)

1 The function f(x) is defined for all real x by

$$f(x) = 3x - 2$$
.

(a) Find an expression for $f^{-1}(x)$.

[2]

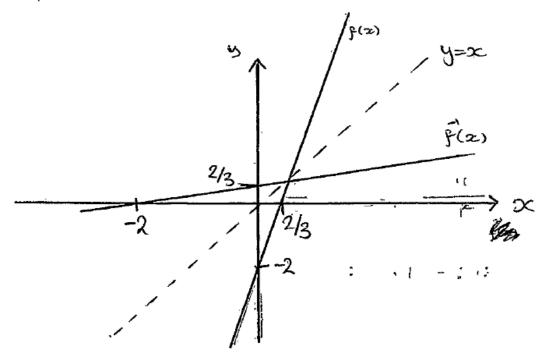
Question 1 provided an accessible start to the paper for most candidates with most scoring all 6 marks. A few candidates did not understand the concept of an inverse function and instead gave the reciprocal of f(x) in part (a).

Question 1 (b)

(b) Sketch the graphs of y = f(x) and $y = f^{-1}(x)$ on the same diagram. [2]

Most candidates provided good quality sketches and understood the need for the inverse to be a reflection in y = x; the best solutions added y = x to their sketches. While a sketch does not need scaled axes, 'important points' should be marked such as the intercepts.

Exemplar 1



This candidate clearly shows the line of symmetry making it easier for them to draw the graphs and the examiner see their intent. They clearly indicate the y-intercepts and x-intercepts as per the notes in the specification about the level of detail required for a sketch.

Question 1 (c)

(c) Find the set of values of x for which
$$f(x) > f^{-1}(x)$$
. [2]

A good sketch made it easier for candidates to answer part (c) although most could handle the necessary algebra.

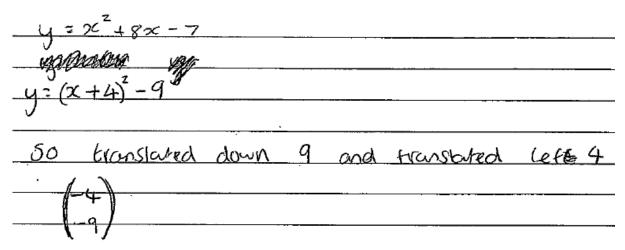
Question 2 (a)

2 (a) Find the transformation which maps the curve
$$y = x^2$$
 to the curve $y = x^2 + 8x - 7$. [4]

Most candidates provided some working to justify their answer; most candidates successfully completed the square while a few used differentiation.

In giving their answer a few confused 'transformation' and 'translation' and some gave more than one transformation. Some less able candidates thought the 8x term led to a stretch of factor 8 or 1/8 a few even talked about shears or got the x – component of the translation as 4 rather than -4. Examiners were disappointed to see pre-GCSE language such as 'shift' and components given as so much 'left' or 'up' rather than using vector notation.

Exemplar 2



This candidate earns M1 for starting to complete the square with $(x+4)^2$ and they can also earn B1 for stating 'translated' (note that saying translated twice does not count as two transformations.).

Question 2 (b)

(b) Write down the coordinates of the turning point of
$$y = x^2 + 8x - 7$$
. [1]

Part (b) was generally correct, unsurprisingly as the answer could be got straight from their calculators. Weaker candidates, however, did not see the link between parts (a) and (b) and did not use mismatched answers as a prompt to go back and revisit part (a).

Question 3 (a)

3 (a) Express
$$\frac{1}{(x+2)(x+3)}$$
 in partial fractions. [3]

Practically all candidates found the correct partial fractions in (a) with only a handful missing the – sign.

Question 3 (b)

(b) Find
$$\int \frac{1}{(x+2)(x+3)} dx$$
 in the form $\ln(f(x)) + c$, where c is the constant of integration and $f(x)$ is a function to be determined. [3]

In (b) most could integrate the reciprocals correctly to get natural logarithms but only the strongest realised that modulus should be used as negatives are not part of the domain for log functions.

Exemplar 3

$$\int \frac{1}{3c+2} dx - \int \frac{1}{3c+2} dx = \int \frac{1}{(3c+2)(x+3)} dx$$

$$= \ln(3c+2) - \ln(3c+3) + C. \qquad Ina-Inb=Ina$$

$$= \ln\left(\frac{x+z}{3c+3}\right) + C$$

This was probably the most common response we saw to this part. The candidate has correctly integrated each fraction to get In and also uses a log law correctly. If they had used modulus bars instead of round brackets they would have earned the last mark as well.

4 In this question you must show detailed reasoning.

Show that
$$\frac{1}{\sqrt{10} + \sqrt{11}} + \frac{1}{\sqrt{11} + \sqrt{12}} + \frac{1}{\sqrt{12} + \sqrt{13}} = \frac{3}{\sqrt{10} + \sqrt{13}}$$
. [3]

This question has included both the 'Show that' and the 'detailed reasoning' prompt to reinforce the requirement that some written mathematical logic needed to be seen and that a solution obtained directly from the calculator would not be sufficient.

Many did and recognised the form of the first fraction as something they knew how to rationalise and went on to multiply by $\frac{\sqrt{10}-\sqrt{11}}{\sqrt{10}-\sqrt{11}}$, this then giving them the confidence to do similarly to the next two

fractions and simplifying to $\sqrt{13}-\sqrt{10}$. Examiners then saw two correct ways of finishing off either by going to the right hand side and rationalising again to show that both sides equal $\sqrt{13}-\sqrt{10}$, or by

'unrationalising' the denominator and multiplying by $\frac{\sqrt{13} + \sqrt{10}}{\sqrt{13} + \sqrt{10}}$. Weaker candidates tried to add all three

fractions together, often leading to pages of arithmetic in supplementary booklets which rarely earned any credit.

Candidates should be wary about spending too much time on any one question, particularly near the beginning of the exam, and the awareness of when to move on could be a useful skill to nurture.

Exemplar 4

1 . 1 . 1
10 + 1/1 V11 + 1/12 1/12 + 1/13 1/10 + 1/13
<u> </u>
HS ·
11/2/14
117+
To +TI) x (TI + TZ) x(JIZ + JIZ)
1110 +1120 + 11 +131 (12+13)
1320 + 11440 + 11/12 + 1572
でもい(ではんび)(ではい)(でもに)(ではんび)(ですい)(でもい)(に付える)(では)
10+111 (11+112)(112+113) (110+111)(111+113)(112+113) (110+111)(111+113)(112+113)
TIO+11 + TII+12+12+173 = 3
10+113

This candidate went down the common denominator route before giving up and trying to fudge the answer. Many less able candidates persevered much longer but usually earning no more marks.

5 A student's attempt to prove by contradiction that there is no largest prime number is shown below.

If there is a largest prime, list all the primes.

Multiply all the primes and add 1.

The new number is not divisible by any of the primes in the list and so it must be a new prime.

The proof is incorrect and incomplete.

Write a correct version of the proof.

[3]

Many candidates struggled with constructing a proof by contradiction.

The first step is to assume the opposite of what you are trying to prove, then show how this leads to a contradiction and importantly to complete the proof explain the contradiction and what this then proves.

Many candidates were familiar with proof started in the question and could provide the above structure to complete the proof although weaker ones tried to change it by adding 2 or subtracting 1, etc. A few of the more confident candidates knew the full proof in that the constructed number must either be prime or have a prime factor larger than the previously assumed 'largest prime'. However examiners accepted either or both of these points as adequate contradictions and were more interested in seeing the 3-step structure outlined above.

Exemplar 5

Assume there is a List the finite number of primes.
To find the next largest prime number,
multiply all the primes and add 1.
The new number is not divisible by any
of the primes in the list.
Therefore it must be a prime number,
which is a contradiction,
This means that there is an infinite auaber
amount of prime numbers.

Possibly one of the most concise full mark answers seen. This illustrates that that fancy language and post A Level skills are not necessary.

© OCR 201

Question 6 (a)

6 A circle has centre C (10, 4). The x-axis is a tangent to the circle, as shown in Fig. 6.

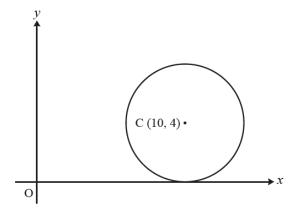


Fig. 6

(a) Find the equation of the circle.

[2]

Nearly all candidates earned both marks in part(a) with only a few using other than 4 for the radius (2 and 10 were both seen) and a few candidates who missed the squares or did minus between the brackets or no sign at all.

Question 6 (b)

(b) Show that the line y = x is not a tangent to the circle.

[4]

The common method for part (b) was to solve their equation from (a) simultaneously with y = x and the method was generally competently shown the difficulty coming with finishing the question off with many leaving their answer as discriminant < 0, or 'no real roots' or giving the complex roots and not completing by stating 'hence it is not a tangent'.

Question 6 (c)

(c) Write down the position vector of the midpoint of OC.

[1]

In part (c) nearly all could find the midpoint but it was often left as the coordinate (5, 2) rather than given in vector form.

Question 7 (a)

7 In this question you must show detailed reasoning.

(a) Express $\ln 3 \times \ln 9 \times \ln 27$ in terms of $\ln 3$.

[2]

With this being a detailed reasoning question, it was expected that candidates show enough steps in their answers to provide detail of why each step follows. In part (a), many went straight to In3x2In3x3In3 without showing the intermediate step. This meant that those who got to 6(In3)³ only scored 1 mark. Other fairly common mistakes were in misplacing the brackets in the final answer.

Question 7 (b)

(b) Hence show that $\ln 3 \times \ln 9 \times \ln 27 > 6$.

[2]

Not very many candidates were successful in part (b), with only a small proportion even using the fact that e < 3. Many tried finding numerical answers via their calculators rather than working with e.

Question 8 (a)

8 In this question you must show detailed reasoning.

A is the point (1, 0), B is the point (1, 1) and D is the point where the tangent to the curve $y = x^3$ at B crosses the x-axis, as shown in Fig. 8. The tangent meets the y-axis at E.

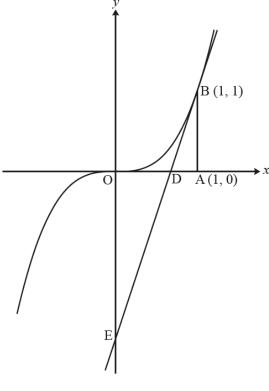


Fig. 8

(a) Find the area of triangle ODE.

[6]

This question was very well answered with many students gaining full marks. They clearly understood the aim of the question and the methods needed to solve. The majority of errors seen were simple slips in arithmetic.

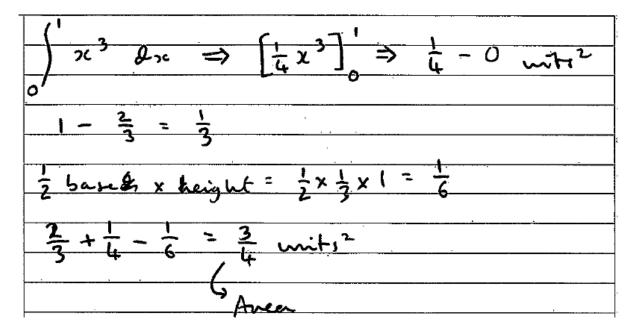
The great majority of candidates realised that they needed to find the equation of the straight line in order to find the lengths of OE and OD. Those who differentiated the equation of the curve correctly were generally successful in the whole question.

Question 8 (b)

(b) Find the area of the region bounded by the curve $y = x^3$, the tangent at B and the y-axis. [4]

A reasonable number of complete answers, but many candidates did not know what area they were trying to find and ended up with only part marks. Some tried integrating between the curve and the y-axis but only very few were successful doing it this way.

Exemplar 6



At first glance, with the correct answer, $\frac{3}{4}$, it would appear that this would score full marks. However examiners need to make sure that the answer does not come from wrong working. Notice that their initial integration is wrong so they do not get the first M1. They do get the M1 for the triangle area of $\frac{1}{6}$ and also the M1 for knowing how to combine their areas. Since their initial integration was not accurate they do not score the final accuracy mark (i.e. overall they get M0M1M1A0.)

9 In this question you must show detailed reasoning.

The curve $xy + y^2 = 8$ is shown in Fig. 9.

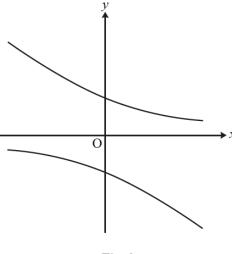


Fig. 9

Find the coordinates of the points on the curve at which the normal has gradient 2.

[6]

There seemed to be a good understanding of the need for implicit differentiation, and many fully correct solutions were seen. The marking of this question allowed for those with the correct concepts, but poor algebraic manipulative skills to achieve a reasonable number of marks. A few candidate tried to rearrange to get a function of the form y = g(x), but this then lead to greater difficulty in completing it correctly. Many got through the whole question but did not get the last mark for only giving one solution to $y^2 = 8$.

10 Show that
$$f(x) = \frac{e^x}{1 + e^x}$$
 is an increasing function for all values of x. [4]

Most candidates realised that they needed to find dy/dx. Those who used the quotient rule were generally more successful than those who re-wrote the function as $(e^x)(1+e^x)^{-1}$ and used the product rule. In the latter case candidates often missed the e^x which was the 'differential' of the bracket and gave $dy/dx = (e^x)(-1)(1+e^x)^{-2} + (e^x)(1+e^x)^{-1}$.

Those using the quotient rule occasionally forgot to square the denominator or wrote $(e^x)^2$ as the denominator.

Simplifying the numerator was usually successful but some candidates wrote e^{x^2} when calculating $(e^x)(e^x)$.

By far the most common fault was in completion where candidates merely wrote $e^x > 0$ as justification for dy/dx being positive and made no mention of the denominator.

Exemplar 7

8(26) = e2	و٢٠
$\frac{1(x)^{\frac{1}{2}} \frac{e^{x}(1+e^{x}) - e^{x}(e^{x})}{(1+e^{x})^{2}}$	
$\frac{1'(2c) = e^{2c} + e^{2} + e^{2} - e^{2}}{(1 + e^{2})^{2}} \Rightarrow \frac{e^{x}}{(1 + e^{x})}$	2.
x	
e nout always be positive $(1+e^{2})^2$ because denominator is a square number (+ve) o	
numerator to salvays (e =) is always + g'(10) is always positive good	ve. Zimt
never veres roy & (sc) always heres	

This is a good example of a candidate who clearly explains how they know that both the numerator and denominator of their final fraction for their derivative are positive.

11 By using the substitution
$$u = 1 + \sqrt{x}$$
, find $\int \frac{x}{1 + \sqrt{x}} dx$. [6]

The more able candidates often produced fully correct work but some lost the factor of 2 after integrating. The expansion of $(u-1)^3$ was often inaccurately done.

Some candidates wasted time expanding brackets and attempting to factorise at the end – no particular form was requested so candidates could leave their answer unsimplified.

Some candidates attempted to use integration by parts rather than simplifying the integral by expanding brackets and dividing by u.

Section B overview

Quite a number of candidates left all parts of the comprehension blank without attempting any of the question and it is worth highlighting that it is 20% of the marks for this paper. Many of the questions were accessible within the time available to them.

Question 12

12 Show that the equation of the line in Fig. C2 is ry + hx = hr, as given in line 24. [2]

Many correctly found the gradient was -h/r and successfully found the equation. Some tried to work backwards from the given answer which did not score. Those who used the gradient as h/r tried to fudge the required answer but scored zero.

Question 13 (a) (i)

13 (a) (i) Show that the cross-sectional area in Fig. C3.2 is $\pi x(2r-x)$. [2]

Part (a)(i) saw many correct answers, although some messy presentation made it difficult to follow at times. With the expression given there was the tendency to see some set up an incorrect equation and then try to fudge the answer.

Question 13 (a) (ii)

(ii) Hence show that the cross-sectional area is $\frac{\pi r^2}{h^2}(h^2 - y^2)$, as given in line 37. [2]

Part (a)(ii) saw a lot of correct attempts, but few seem to see the simplest route through the algebra. Some tend to make their expressions more complicated than is necessary, with there then being more room for errors, as with those who are messy in their presentation.

Question 13 (b) (i)

(b) Verify that the formula $\frac{\pi r^2}{h^2}(h^2 - y^2)$ for the cross-sectional area is also valid for (i) Fig. C3.1,

For those who attempted part (b)(i), the most common error seemed to be substituting y = 0 and h = 1.

Question 13 (b) (ii)

(ii) Fig. C3.3. [1]

Part (b)(ii) was similar to above, with candidates not realising that all that was required was to use y = h.

Question 14 (a)

14 (a) Express
$$\lim_{\delta y \to 0} \sum_{0}^{h} (h^2 - y^2) \delta y$$
 as an integral. [1]

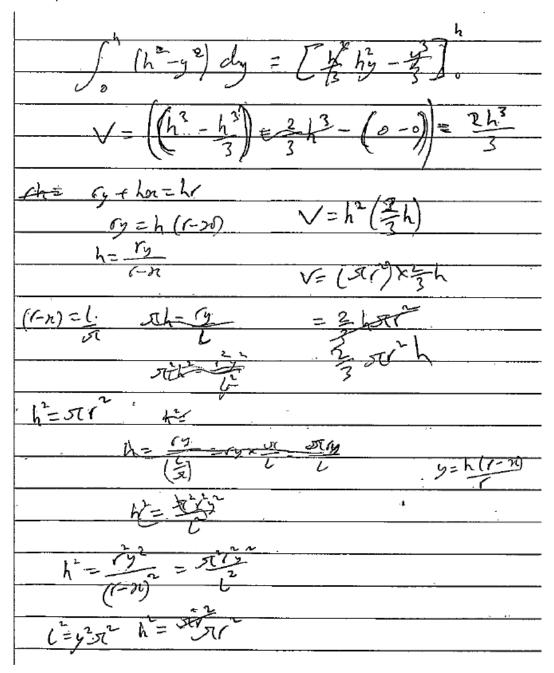
Only few candidates answered part (a) correctly, recognising that the given summation was the 'definition' of integration. Some did not change δy to dy, some put both and others omitted the limits.

Question 14 (b)

(b) Hence show that
$$V = \frac{2}{3}\pi r^2 h$$
, as given in line 41. [3]

Only the better candidates made it through part (b). Errors included integrating h^2 as $h^3/3$, forgetting to include the multiplying term or just getting into a mess with the algebra.

Exemplar 8



This candidate made a good start on this part with correct integration earning M1. Notice that they avoided the potential pitfall of integrating h^2 to get $\frac{h^3}{3}$.

However, they did not multiply their answer by $\frac{\pi r^2}{h^2}$ missing out on the second method mark.

15 A typical tube of toothpaste measures 5.4 cm across the straight edge at the top and is 12 cm high. It contains 75 ml of toothpaste so it needs to have an internal volume of 75 cm³.

Comment on the accuracy of the formula $V = \frac{2}{3}\pi r^2 h$, as given in line 41, for the volume in this case.

Very often done well, with a simple minimal comment about being accurate sufficing for full marks. The most common approach was to find the volume when $r=\frac{5.4}{\pi}$, although some did find the value of r from volume=75 and proceeded to correctly compare with the decimal version of $\frac{5.4}{\pi}$. The most common error seen was the use of $r=\frac{5.4}{2}$.

Exemplar 9

V= 73 x TT x (5.4/210-2) x 12/210-2
-77.42×10-5 m3
= 74.3 mg cm3
the model producted 74.3 mg cm? when
we needed 75cm3 and therefore was less than 17. out. That is
a sognificace level that allows ne
to say the model is sufficiently accurate. However because the model
Changed because nathenalically its god
however to perk in the real world

I included this example as the candidate had only scored 1 mark so far in the comprehension and given 'No response' to half of the 8 previous questions. But notice that, with presumably a very sketchy understanding of the whole situation, the candidate could still score full marks on this part – the final question on the paper. The comprehension is definitely an area where resilience is to be encouraged however difficult previous questions have been.

Supporting you

For further details of this qualification please visit the subject webpage.

Review of results

If any of your students' results are not as expected, you may wish to consider one of our review of results services. For full information about the options available visit the <u>OCR website</u>. If university places are at stake you may wish to consider priority service 2 reviews of marking which have an earlier deadline to ensure your reviews are processed in time for university applications.



Review students' exam performance with our free online results analysis tool. Available for GCSE, A Level and Cambridge Nationals.

It allows you to:

- review and run analysis reports on exam performance
- analyse results at question and/or topic level*
- · compare your centre with OCR national averages
- · identify trends across the centre
- facilitate effective planning and delivery of courses
- identify areas of the curriculum where students excel or struggle
- help pinpoint strengths and weaknesses of students and teaching departments.

*To find out which reports are available for a specific subject, please visit <u>ocr.org.uk/administration/support-and-tools/active-results/</u>

Find out more at ocr.org.uk/activeresults

CPD Training

Attend one of our popular CPD courses to hear exam feedback directly from a senior assessor or drop in to an online Q&A session.

Please find details for all our courses on the relevant subject page on our website.

www.ocr.org.uk

OCR Resources: the small print

OCR's resources are provided to support the delivery of OCR qualifications, but in no way constitute an endorsed teaching method that is required by OCR. Whilst every effort is made to ensure the accuracy of the content, OCR cannot be held responsible for any errors or omissions within these resources. We update our resources on a regular basis, so please check the OCR website to ensure you have the most up to date version.

This resource may be freely copied and distributed, as long as the OCR logo and this small print remain intact and OCR is acknowledged as the originator of this work.

Our documents are updated over time. Whilst every effort is made to check all documents, there may be contradictions between published support and the specification, therefore please use the information on the latest specification at all times. Where changes are made to specifications these will be indicated within the document, there will be a new version number indicated, and a summary of the changes. If you do notice a discrepancy between the specification and a resource please contact us at: resources.feedback@ocr.org.uk.

Whether you already offer OCR qualifications, are new to OCR, or are considering switching from your current provider/awarding organisation, you can request more information by completing the Expression of Interest form which can be found here: www.ocr.org.uk/expression-of-interest

Please get in touch if you want to discuss the accessibility of resources we offer to support delivery of our qualifications: resources.feedback@ocr.org.uk

Looking for a resource?

There is now a quick and easy search tool to help find **free** resources for your qualification:

www.ocr.org.uk/i-want-to/find-resources/

www.ocr.org.uk

OCR Customer Support Centre

General qualifications

Telephone 01223 553998 Facsimile 01223 552627

Email general.qualifications@ocr.org.uk

OCR is part of Cambridge Assessment, a department of the University of Cambridge. For staff training purposes and as part of our quality assurance programme your call may be recorded or monitored.

© **OCR 2019** Oxford Cambridge and RSA Examinations is a Company Limited by Guarantee. Registered in England. Registered office The Triangle Building, Shaftesbury Road, Cambridge, CB2 8EA. Registered company number 3484466. OCR is an exempt charity.



